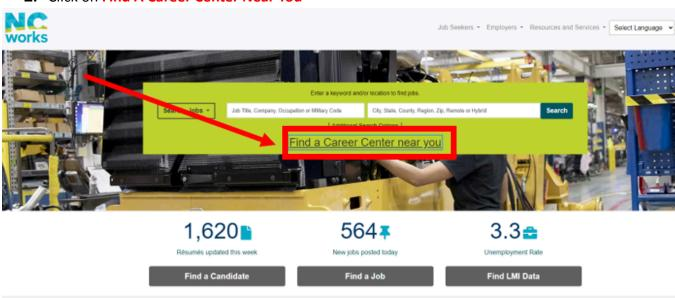


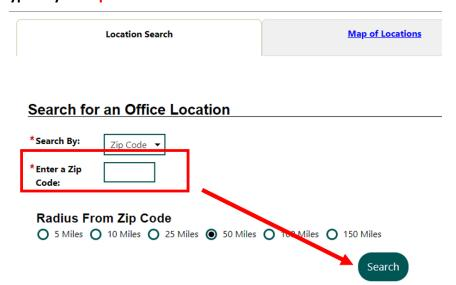
What's the process in getting approved for the state of North Carolina?

1. Find your closest workforce location in your area by visiting the below link: <a href="https://www.ncworks.gov/vosnet/Default.aspx?enc=vLa15KtdCzQQMP6jrcRdIQ=="https://www.ncworks.gov/vosnet/Default.aspx?enc=vLa15KtdCzQQMP6jrcRdIQ=="https://www.ncworks.gov/vosnet/Default.aspx?enc=vLa15KtdCzQQMP6jrcRdIQ=="https://www.ncworks.gov/vosnet/Default.aspx?enc=vLa15KtdCzQQMP6jrcRdIQ=="https://www.ncworks.gov/vosnet/Default.aspx?enc=vLa15KtdCzQQMP6jrcRdIQ=="https://www.ncworks.gov/vosnet/Default.aspx?enc=vLa15KtdCzQQMP6jrcRdIQ=="https://www.ncworks.gov/vosnet/Default.aspx?enc=vLa15KtdCzQQMP6jrcRdIQ=="https://www.ncworks.gov/vosnet/Default.aspx?enc=vLa15KtdCzQQMP6jrcRdIQ=="https://www.ncworks.gov/vosnet/Default.aspx?enc=vLa15KtdCzQQMP6jrcRdIQ=="https://www.ncworks.gov/vosnet/Default.aspx?enc=vLa15KtdCzQQMP6jrcRdIQ=="https://www.ncworks.gov/vosnet/Default.aspx?enc=vLa15KtdCzQQMP6jrcRdIQ=="https://www.ncworks.gov/vosnet/Default.aspx?enc=vLa15KtdCzQQMP6jrcRdIQ=="https://www.ncworks.gov/vosnet/Default.aspx?enc=vLa15KtdCzQQMP6jrcRdIQ=="https://www.ncworks.gov/vosnet/Default.aspx?enc=vLa15KtdCzQQMP6jrcRdIQ=="https://www.ncworks.gov/vosnet/Default.aspx?enc=vLa15KtdCzQQMP6jrcRdIQ=="https://www.ncworks.gov/vosnet/Default.aspx?enc=vLa15KtdCzQQMP6jrcRdIQ=="https://www.ncworks.gov/vosnet/Default.aspx?enc=vLa15KtdCzQQMP6jrcRdIQ=="https://www.ncworks.gov/vosnet/Default.aspx?enc=vLa15KtdCzQQMP6jrcRdIQ=="https://www.ncworks.gov/vosnet/Default.aspx?enc=vLa15KtdCzQQMP6jrcRdIQ=="https://www.ncworks.gov/vosnet/Default.aspx.gov/vosnet/Default.as

2. Click on Find A Career Center Near You



3. Type in your Zip Code then click the Search button



- 4. Contact your closest local workforce and request eligibility screening for a WIOA

 Grant for training (WRITE DOWN YOUR ASSIGNED CASE WORKERS NAME & EMAIL AS
 YOU WILL NEED THAT FOR THE NEXT STEP)
- 5. Click on the link below and complete it to its entirety. This link will create your Proposal & Acceptance letter that you need to provide to your Caseworker. NOTE: Start Date needs to be at least 2 weeks from today's date https://codingclarified.com/proposal-and-acceptance-pdf-form/

NOTE: CIP CODE 51.0713 (Provide this to your Caseworker upon request) Web address to locate CIP for informational purpose: https://nces.ed.gov/ipeds/cipcode/Default.aspx?y=56

<u>ADDITIONAL INFORMATION CONTINUED ON NEXT PAGES</u>

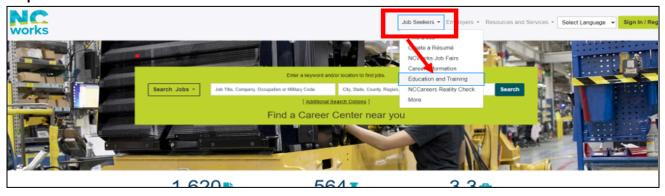


Title: Medical Insurance Coding Specialist/Coder.

Definition: A program that prepares individuals to perform specialized data entry, classification, and record-keeping procedures related to medical diagnostic, treatment, billing, and insurance documentation. Includes instruction in medical records and insurance software applications, basic anatomy and physiology, medical terminology, fundamentals of medical science and treatment procedures, data classification and coding, data entry skills, and regulations relating to Medicare and insurance documentation.

How to verify Coding Clarified is an APPROVED training provider in your state

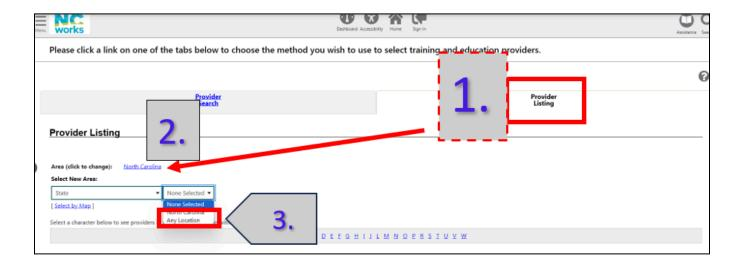
1. On same website or <u>CLICK HERE</u> then click on <u>Education and Training</u> under <u>Job Seekers</u> drop down



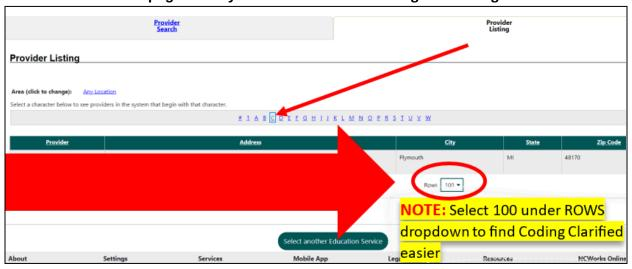
2. Click on Training Providers and Schools




- 3.
- 3.1 Click on the Provider Listing tab
- 3.2 Click on North Carolina
- 3.3 Under the drop down shown below select ANY LOCATION



4. After the new page loads you will Click on the "C" to get to Coding Clarified LLC easier



5. Click on Coding Clarified LLC to view more Program Information/Eligibility



If you have any questions or concerns, please do not hesitate to reach out to us at the below contact information as we are happy to help!

Contact@codingclarified.com or 833-633-2633.

Email is preferred