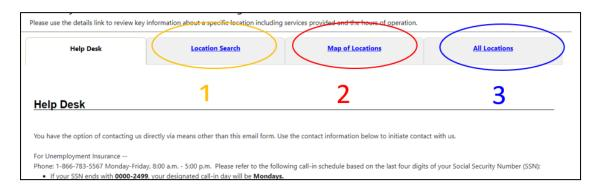


What's the process in getting approved for the state of Missouri?

- 1. Find your closest workforce location in your area: MoJobs
- 2. Click on "Contact Us" at the bottom of the website.



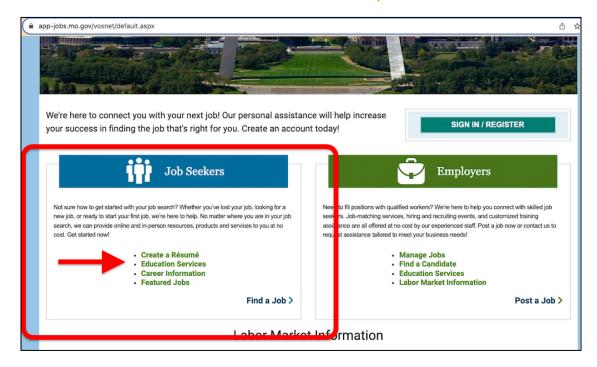
- 3. Select one of the 3 options to find the closest location
 - a. Location Search (Zip Code)
 - b. Map of Location
 - c. All Locations (List of all locations)



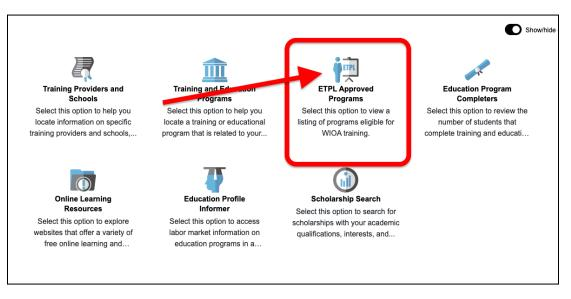
- 4. Contact your closest local workforce and request eligibility screening for a WIOA Grant for training (WRITE DOWN YOUR ASSIGNED CASE WORKERS NAME & EMAIL AS YOU WILL NEED THAT FOR THE NEXT STEP)
- 5. Click on the link below and complete it to its entirety. This link will create your Proposal & Acceptance letter that you need to provide to your Caseworker. NOTE: Start Date needs to be at least 2 weeks from today's date https://codingclarified.com/proposal-and-acceptance-pdf-form/

Steps On How to Locate Coding Clarified on State WIOA Approved List

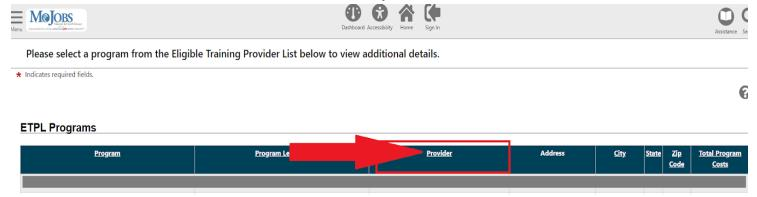
- 1. Go to state website: https://app-jobs.mo.gov/vosnet/default.aspx
- 2. Scroll down until you come across the "Job Seekers" options and click Education Services (See below Screenshot for further assistance)



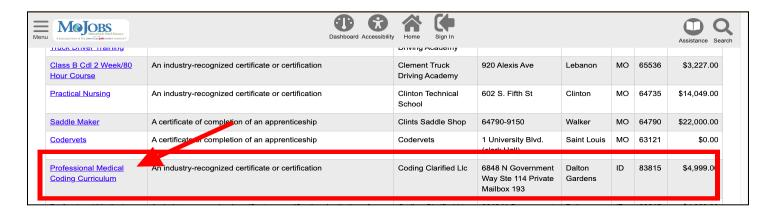
1. Next you will select the ETPL Approved Programs as shown below:



2. Click on "Provider" and that will alphabetize the list



3. Locate Coding Clarified LLC under providers and then click on the blue link



MO SCORES



Link to search Coding Clarified on MO SCORES: https://scorecard.mo.gov/Search

If you have any questions or concerns, please do not hesitate to reach out to us at the below contact information as we are happy to help!

Contact@codingclarified.com or 833-633-2633.

Email is preferred